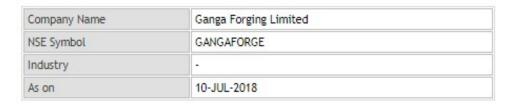




Shareholding Pattern under Regulation 31(a) of SEBI (Listing Obligations and Disclosure Requirements) Regulations, 2015

For the Half Year ended on 10<sup>Th</sup> July, 2018



Dec	claration: The Listed entity has submitted	ed the followi	ng de	eclaratio
Sr.No.	Particulars	Promoter & Promoter Group	Public	Non Promoter Non Public
1	Whether the Listed Entity has issued any partly paid up shares?	No	No	No.
2	Whether the Listed Entity has any shares against which depository receipts are issued?	No	No	No
3	Whether the Listed Entity has any shares in locked-in?	Yes	Yes	No
4	Whether any shares held by promoters are pledge or otherwise encumbered?	No	No	No
5	Whether the Listed Entity has issued any differential Voting Rights?	No	No	No
6	Whether the Listed Entity has issued any Convertible Securities or Warrants?	No	No	No



		Table I -	Sumr	mary S	tatemen	t hold	ling of	speci	fied secu	urities		
Category	Category of shareholder	Nos. of shareholders	No. of fully paid up equity shares held	Total nos. shares held	Shareholding as a % of total no. of shares (calculated as per SCRR, 1957) As a % of (A+B+C2)		of Voting R ach class o		Shareholding, as a % assuming full conversion of convertible securities ( as a percentage of diluted share capital) As a % of (A+B+C2)	Number of Locked in		Number of equity shares held in dematerialized form
(1)	(II)	(III)	(IV)	(VII) = (IV)+ (V)+ (VI)	(VIII)	(IX)			(XI)= (VII)+ (X)	(XII)		(XIV)
						No of voting a % of		Total as a % of (A+B+C)		No	As a % of total Shares held	
						Class X	Total			(a)	(b)	
A	Promoter & Promoter Group	10	5374903	5374903	67.63	5374903	5374903	67.63	67.63	5374903	100	5374903
В	Public	347	2572428	2572428	32.37	2572428	2572428	32.37	32.37	190428	7.4	2572428
С	Non Promoter- Non Public	0	0	0	0	0	0	0	0		0	0
C1	Shares underlying DRs	0	0	0	0	0	0	0	0		0	0
C2	Shares held by Employee Trusts	0	0	0	0	0	0	0	0		0	0
	Total	357	7947331	7947331	100	7947331	7947331	100	100	5565331	70.03	7947331



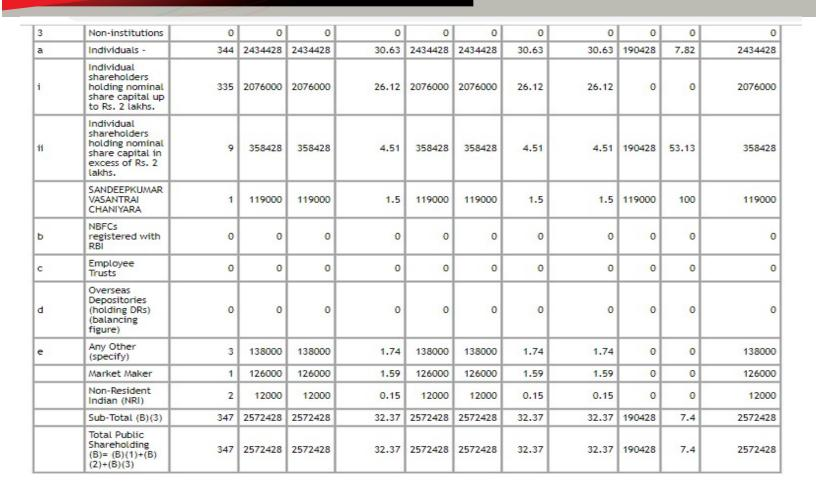
Tabl	e II - Stater	ment sho	wing	shareh	olding p	attern	of th	e Pro	moter an	d Pro	mote	r Group
Category	Category and name of shareholder	Nos. of shareholders	No. of fully paid up equity shares held	Total nos. shares held	Shareholding as a % of total no. of shares (calculated as per SCRR, 1957) As a % of (A+B+C2)	Number of Voting Rights held in each class of securities			Shareholding , as a % assuming full conversion of convertible securities ( as a percentage of diluted share capital) As a % of (A+B+C2)	Number of Locked in shares		Number of equity shares held in dematerialized form
	(1)	(III)	(IV)	(VII) = (IV)+ (V)+ (VI)	(VIII)				(XI)= (VII)+ (X)			(XIV)
						No of Vot Rights	No of Voting Rights Total as a % of (A+B+C)			As a % of total Shares held		
						Class X	Total			(a)	(b)	
1	Indian	0	0	0	0	0	0	0	0	0	0	0
a	Individuals/Hindu undivided Family	10	5374903	5374903	67.63	5374903	5374903	67.63	67.63	5374903	100	5374903
	HIRALAL MAHIDAS TILVA	1	1202047	1202047	15.13	1202047	1202047	15.13	15.13	1202047	100	1202047
	SHITALBEN MANISHKUMAR NAR	1	732761	732761	9.22	732761	732761	9.22	9.22	732761	100	732761
	CHHANIYARA SANJIVKUMAR V	1	119000	119000	1.5	119000	119000	1.5	1.5	119000	100	119000
	RAKESH CHHAGANLAL PATEL	1	646668	646668	8.14	646668	646668	8.14	8.14	646668	100	646668
	SHEETAL SANJIVKUMAR CHANIARA	1	280000	280000	3,52	280000	280000	3.52	3,52	280000	100	280000
	DAXABEN HIRALAL TILVA	1	455000	455000	5.73	455000	455000	5.73	5.73	455000	100	455000
	PARULBEN RAKESHBHAI PATEL	1	732761	732761	9.22	732761	732761	9.22	9.22	732761	100	732761
	HETAL MAYURKUMAR KALARIA	1	280000	280000	3,52	280000	280000	3.52	3,52	280000	100	280000
	MANISHKUMAR C PATEL	1	646666	646666	8.14	646666	646666	8.14	8.14	646666	100	646666
	AVNI NILESHKUMAR DADHANIYA	1	280000	280000	3.52	280000	280000	3.52	3.52	280000	100	280000
b	Central Government/ State Government(s)	0	0	0	0	0	0	0	0	0	0	0
с	Financial Institutions/ Banks	0	0	0	0	0	0	0	0	0	0	0

				PRO		7 S						
d	Any Other (specify)	0	0	0	0	0	0	0	0	0	0	(
	Sub-Total (A)(1)	10	5374903	5374903	67.63	5374903	5374903	67.63	67.63	5374903	100	5374903
2	Foreign	0	0	0	0	0	0	0	0	0	0	(
a	Individuals (Non- Resident Individuals/ Foreign Individuals)	0	0	0	0	0	0	0	0	0	0	C
Ь	Government	0	0	0	0	0	0	0	0	0	0	(
С	Institutions	0	0	0	0	0	0	0	0	0	0	(
d	Foreign Portfolio Investor	0	0	0	0	0	0	0	0	0	0	C
e	Any Other (specify)	0	0	0	0	0	0	0	0	0	0	C
	Sub-Total (A)(2)	0	0	0	0	0	0	0	0	0	0	(
	Total Shareholding of Promoter and Promoter Group (A)= (A)(1)+(A)(2)	10	5374903	5374903	67.63	5374903	5374903	67.63	67.63	5374903	100	5374903

ATTIVITY OF STREET	etails of Unclaimed shares
No. of shareholders	No of Shares held



Table III - Statement showing shareholding pattern of the Public shareholder												
Category	Category and name of shareholder	Nos. of shareholders	No. of fully paid up equity shares held	Total nos. shares held	Shareholding as a % of total no. of shares (calculated as per SCRR, 1957) As a % of (A+B+C2)				Shareholding, as a % assuming full conversion of convertible securities ( as a percentage of diluted share capital) As a % of (A+B+C2)	Number of Locked in shares		Number of equity shares held in dematerialized form
	(1)	(III)	(IV)	(VII) = (IV)+ (V)+ (VI)	(VIII)	(IX)			(XI)= (VII)+ (X)	(XII)		(XIV)
						No of Voting Rights Total as a % of (A+B+C)				No	As a % of total Shares held	
						Class X	Total			(a)	(b)	
1	Institutions	0	0	0	0	0	0	0	0	0	0	0
a	Mutual Funds/	0	0	0	0	0	0	0	0	0	0	0
b	Venture Capital Funds	0	0	0	0	0	0	0	0	0	0	0
с	Alternate Investment Funds	0	0	0	0	0	0	0	0	0	0	0
d	Foreign Venture Capital Investors	0	0	0	0	0	0	0	0	0	0	0
e	Foreign Portfolio Investors	0	0	0	0	0	0	0	0	0	0	0
f	Financial Institutions/ Banks	0	0	0	0	0	0	0	0	0	0	0
g	Insurance Companies	0	0	0	0	0	0	0	0	0	0	0
h	Provident Funds/ Pension Funds	0	0	0	0	0	0	0	0	0	0	0
i	Any Other (specify)	0	0	0	0	0	0	0	0	0	0	0
	Sub-Total (B)(1)	0	0	0	0	0	0	0	0	0	0	0
2	Central Government/ State Government(s)/ President of India	0	0	0	0	0	0	0	0	0	0	0
	Sub-Total (B)(2)	0	0	0	0	0	0	0	0	0	0	0



Piscover the Future-ready
SOLUTIONS

#### Table IIIA - Details of Unclaimed shares

No. of shareholders


No of Shares held

### Table IIIB - Details of the shareholders acting as persons in Concert

Name of shareholder

Name of PAC No. of shareholders

Holding %



#### Table IV - Statement showing shareholding pattern of the Non Promoter- Non Public shareholder No. of Shareholding, as a % assuming Number of Shareholding as a % of Total fully paid Number of Voting full conversion of convertible equity shares total no. of shares Category and name of Nos. of nos. Category Rights held in each securities ( as a percentage of held in up equity shareholder (calculated as per SCRR, shareholders shares class of securities diluted share capital) As a % of dematerialized shares 1957) As a % of (A+B+C2) held held (A+B+C2) form (VII) =(IV)+ (VIII) (1) (111) (IV) (IX) (XI)=(VII)+(X)(XIV) (V)+ (VI) Total as No of Voting a % of Rights (A+B+C) Class Total 0 0 0 0 0 0 0 0 1 Custodian/DR Holder 0 Employee Benefit Trust (under SEBI (Share based 2 0 0 0 0 0 0 0 0 0 Employee Benefit) Regulations, 2014) Total Non-Promoter- Non 0 0 0 0 0 0 Public Shareholding (C)= 0 0 0 (C)(1)+(C)(2)